# Twickenham Station Redevelopment Scheme 7 Planning Application

**MAY 2011** 

### Rolfe Judd

Ref: K:4674/DOC/POST CABE NOTES

www.rolfe-judd.co.uk

© Rolfe Judd Old Church Court Claylands Road The Oval London SW8 1NZ T: 020 7556 1500 F: 020 7556 1501 E: info@rolfe-judd.co.uk

# **Existing Station**

ROLFE JUDD TWICKENHAM STATION RESPONSE TO CONSULTATIONS

4674

MAY 2011
www.rolfe-judd.co.uk

### **EXISTING STATION ANALYSIS**



MULTIPLE ENTRANCES CONFLICT WITH TRAIN INFORMATION AND TICKETING REQUIREMENTS




STORAGE FOR MATCHDAY BARRIERS INADEQUATE



CONCOURSE TOO SMALL, CEILING -HEIGHT INADEQUATE



ARRIVAL DISAPPOINTING AND FORECOURT CRAMPED







STAIRS POOR QUALITY INTERNAL AND EXTERNAL APPEARANCE





LINK BRIDGE VERY NARROW, POOR INTERNAL ENVIRONMENT AND NEGATIVE EXTERNAL APPEARANCE

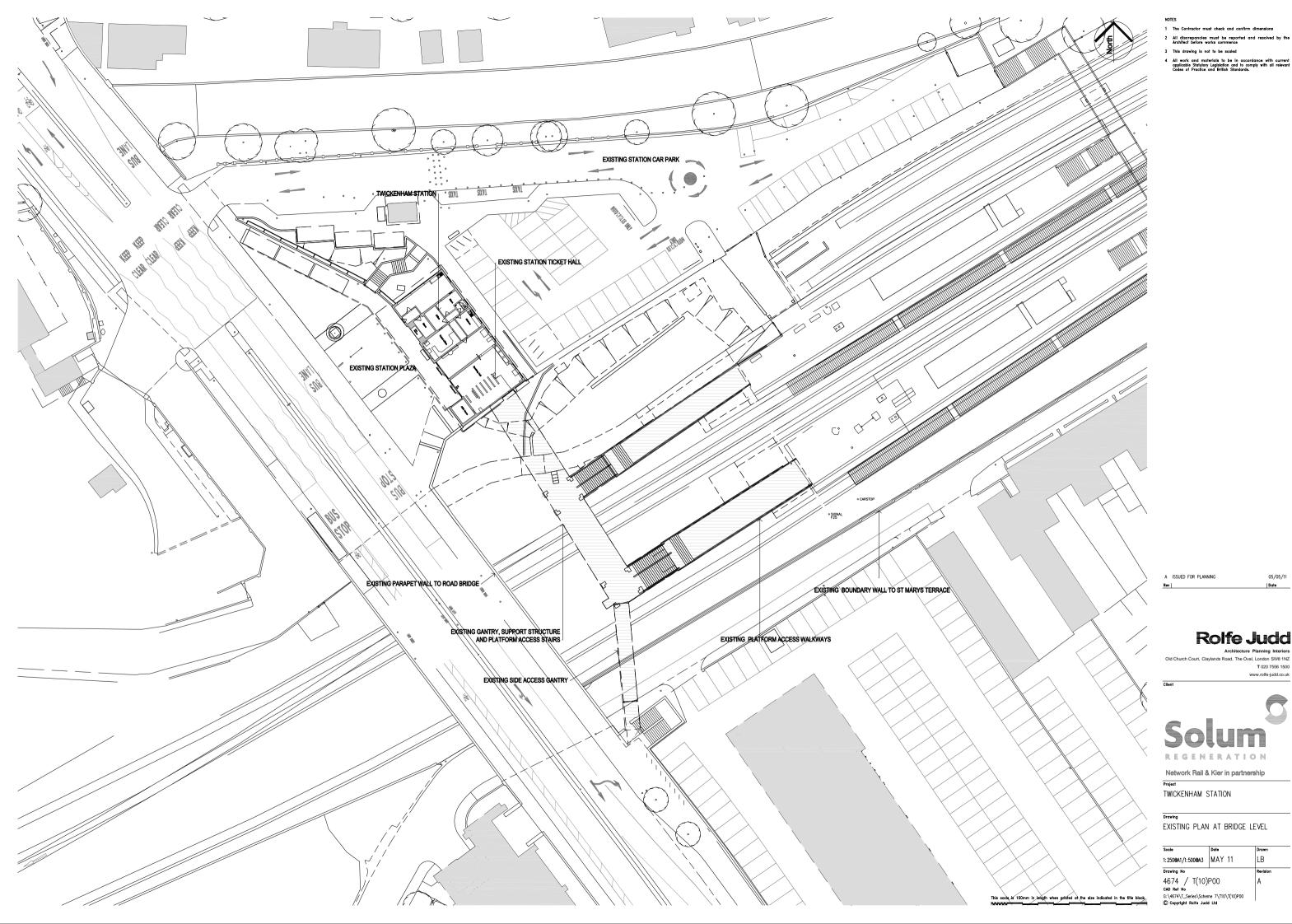


# Existing Plan

ROLFE JUDD TWICKENHAM STATION RESPONSE TO CONSULTATIONS

4674

MAY 2011
www.rolfe-judd.co.uk



### Proposed Plans & Elevations



This scale is 100mm in length when printed at the size indicated in the title block.

- This drawing is not to be scaled

Rolfe Judd

Architecture Planning Interiors 8 Road, The Oval, London SW8 1NZ T 020 7556 1500 www.rolfe-judd.co.uk

Network Rail & Kier in partnership

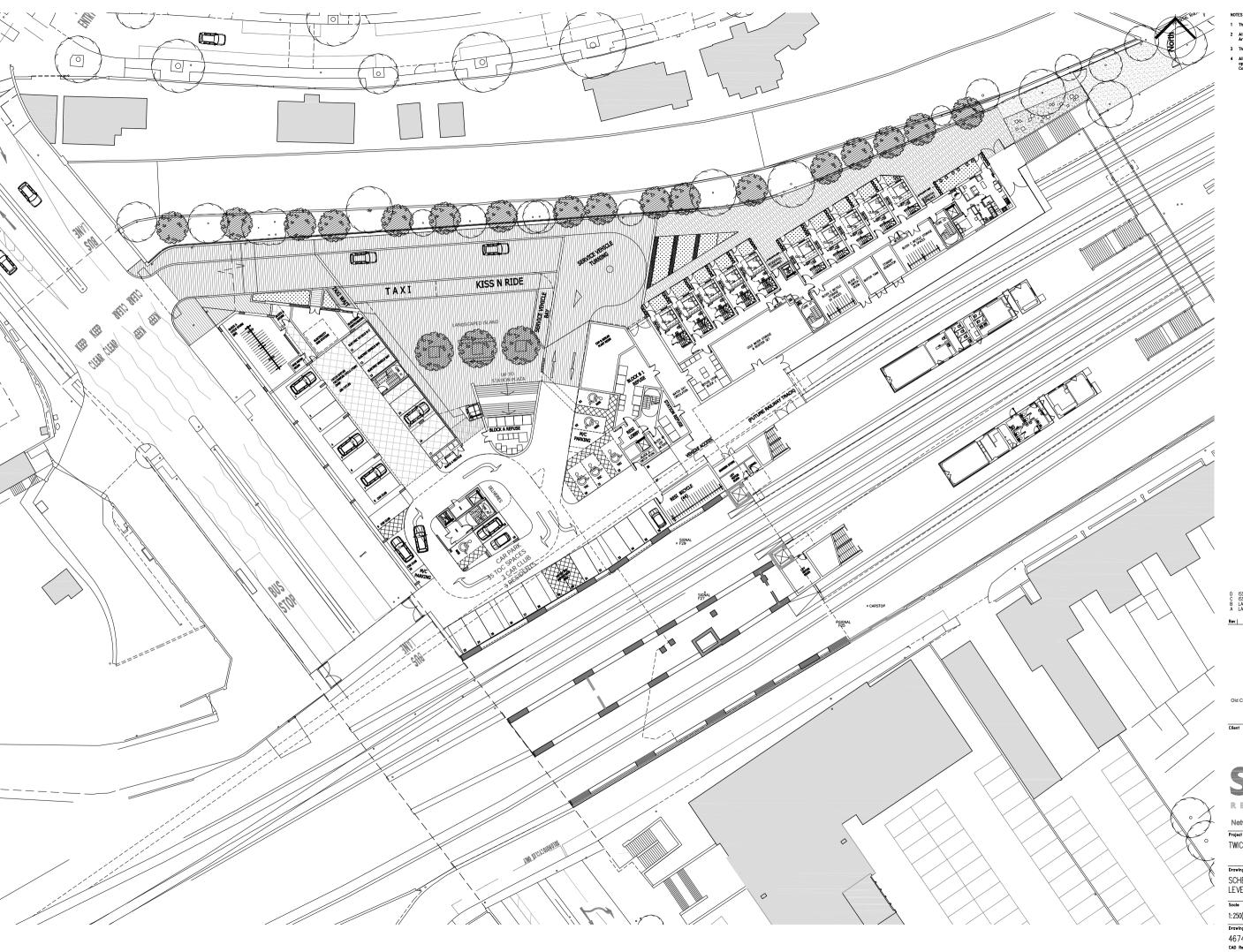
TWICKENHAM STATION

Drawing
SCHEME 7 PROPOSED PLAN
BRIDGE LEVEL

Scale 1:250(A1) 1:500(A3) Date NOV 10 4674 / T(20)P00

CAD Ref No
C:\4674\T\_Series\Scheme 7\T20\T(20)P00

© Copyright Rolfe Judd Ltd



This scale is 100mm in length when printed at the size indicated in the title block.

- - This drawing is not to be scaled

### Rolfe Judd

Architecture Planning Interiors 8 Road, The Oval, London SW8 1NZ T 020 7556 1500 www.rolfe-judd.co.uk



Network Rail & Kier in partnership

TWICKENHAM STATION

SCHEME 7 PROPOSED PLAN LEVEL -1

Scale 1:250(A1) 1:500(A3) | Date NOV 10

4674 / T(20)P-1

CAD Ref No
© \4674\T\_Series\Scheme 7\T20\T(20)P-1
© Copyright Rolfe Judd Ltd