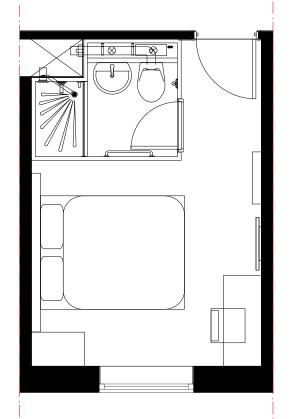
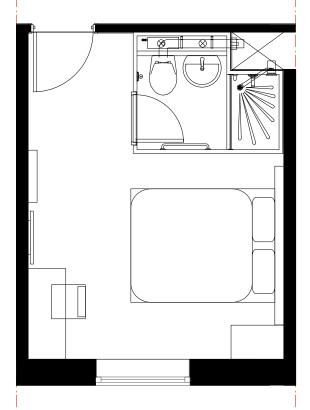


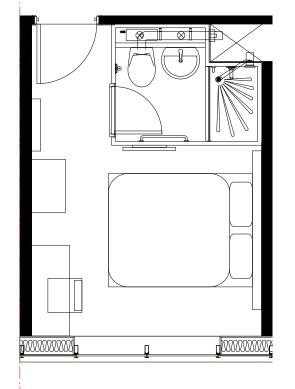
Type A -TL Std Small Bedroom



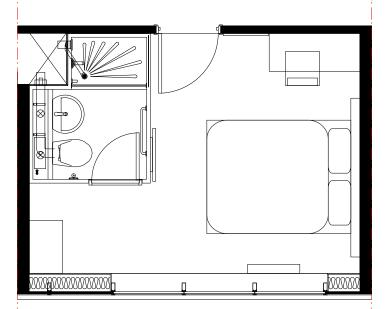
Type C -Extra Small Bedroom (As previsouly shown on 0779-01-sk38-sk40)



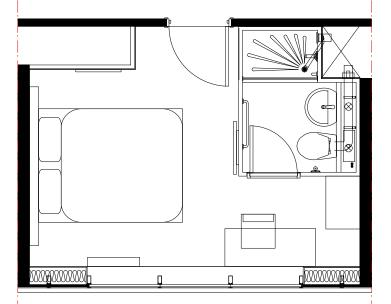
Type C (wider) -Extra Small Bedroom (As previsouly shown on 0779-01-sk38-sk40)



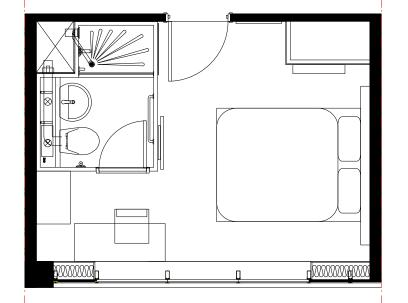
Type C (shorter) -Extra Small Bedroom



Type B -Wide Small Bedroom



Type B2 -Wide Small Bedroom



Type B3 -Wide Small Bedroom

Notes:

Do not scale dimensions from this drawing.

Dimensions marked with an asterisk thus * are open site dimensions to be confirmed on site.

All given dimensions are to be checked on site when setting out and any discrepancy reported immediately.

Rev Date Notes By Chkd

Project:
9-19 Paradise Road, Richmond

Client:
Henry Boot Ltd

Drawing title:
Room types

Sheet:

Scale: 1:50 @ A3

Checked by:

Revision:

Ref:

-p03

Date:

19.03.2012

Drawn by:

Drawing no.:

0779-02-112

ods

bpr architects

The Boathouse, Embankment Putney, London, SW15 1LB t +44(0)20 8785 9983 f +44(0)20 8780 1507 e info@bprarchitects.com www.bprarchitects.com