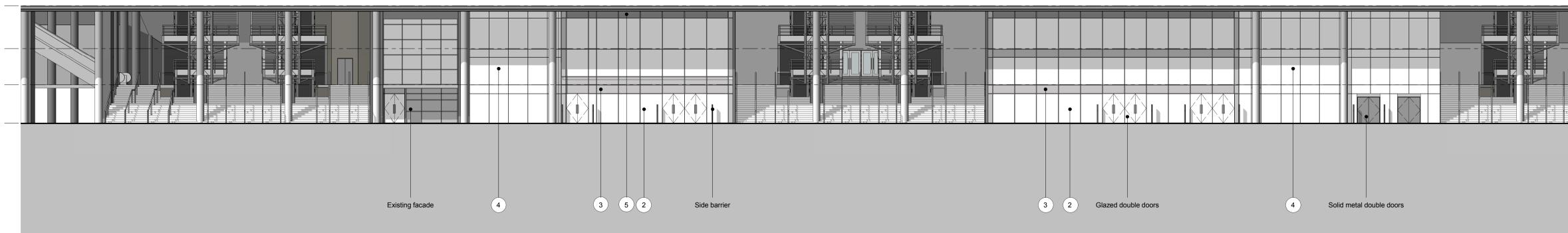
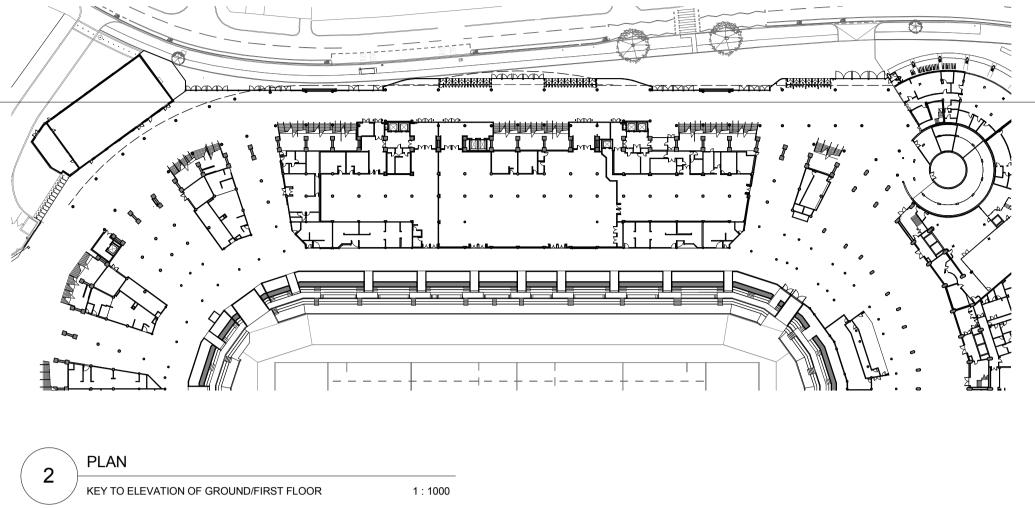


3D VIEW LEVEL 1 CONCOURSE VIEW 1



ELEVATION 3 CONCOURSE NORTH EAST ELEVATION

1:200



Revisions P01 14.07.16 ADDITIONAL PLANNING INFORMATION KI PY

ALUMINIUM SHINGLE RAINSCREEN CLADDING

DOUBLED GLAZED CURTAIN WALL SYSTEM WITH SOLAR CONTROL AND TINTED GLASS - COLOUR LIGHT GREEN

GLAZED BACK PAINTED SPANDREL PANEL INFILLS TO CURTAIN WALLING

- All rights reserved. KSS asserts its rights under the Copyright, Designs and Patents Act 1988. (Unless otherwise agreed in writing). Figured dimensions only are to be taken from this drawing. All dimensions are in millimeters unless otherwise stated. All dimensions shall be checked on site prior to works commencing. Any discrepancies shall be reported to KSS. Do not scale this drawing.

 $\begin{pmatrix} 1 \end{pmatrix}$

2

3

(4)PORCELAIN RAINSCREEN CLADDING (5)PPC LOUVRES DARK GREY 6 SILICONE JOINTS TO MULLIONS AND TRANSOMS PPC ALUMINIUM FINS TO CURTAIN WALL MULLIONS COLOUR TO MATCH CURTAIN WALL FRAME 7 PORCELAIN SOLID PANELS WITH EXPRESSED HORIZONTAL PATTERN AND PORCELAIN TOP PANEL WITH SLOTTED HOLES TO ALLOW THE MECHANICAL VENTILATION 8 (9) PRESSED ALUMINIUM ROOF EDGE PROFILE (WHITE COLOUR) 10 PRESSED METAL VERTICAL FINS (WHITE COLOUR) PPC METAL FLASHING TO THE TOP OF THE TURNSTILES AND GATES FASCIA EDGE (11) LAMINATED GLAZED SCREEN TO 2.5M ABOVE FFL WITH GALVANIZED VERTICALS (12) 13 STANDING SEAM ROOF PPC MONORAIL SYSTEM TO PERIMETER EDGE FOR CLEANING AND MAINTENANCE VIA ABSAILING 14 (15) GLAZED DOOR FOR SERVICE ACCESS $\begin{pmatrix} 16 \end{pmatrix}$ STAINLESS STEEL CABLES GUARDING (17)PORCELAIN TILES WITH EXPRESSED HORIZONTAL PATTERN (18) STANDING SEAM CANOPY WITH ALUMINIUM SOFFIT PANELS 19 WHITE PAINTED CIRCULAR HOLLOW SECTION STEEL PERIMETER COLUMNS 20 PRESSED METAL FLASHING DETAIL TO ROOF PARAPET -COLOUR TO MATCH LOUVRES 21 PRESSED METAL FLASHING DETAIL TO WINDOWS REVEALS COLOUR TO MATCH CURTAIN WALL FRAMING 22 EXIT GATES WITH GALVANISED AND POWDER COATED DOUBLE MESH INFILL PANELS 23 HPL RAINSCREEN CLADDING 24 WAYFINDING TO TURNSTILES AND GATES GALVANISED AND POWDER COATED DOUBLE MESH SECURITY FENCING WITH VERTICAL POST 25 26 FIBRE CEMENT BOARD

+18.725 m FFL 03

+15.325 m FFL 02A

+12.435 m FFL 02

+9.372 m FFL 01

NOTES

To be read in conjunction with the following drawing series: 010,020,030,110,120,140,200,240,300,340,800.


PLANNING Client

RFU

Project

TWICKENHAM STADIUM EAST STAND EXTENSION

Drawing title DETAILED ELEVATIONS



London F+44(0)20 7907 2299

Sevenoaks KI
 1 James Street
 7 Blighs Walk

 London W1U 1DR
 Sevenoaks TN13 1DB

 T+44(0)20 7907 2222
 T+44(0)20 7907 2222

 F-44(0)20 7907 2222
 T+44(0)20 7907 2222
F+44(0)1732 467 841

Scale at A1 As indicated File ref East Stand Extension Drawn by Date drawn 08.07.16 Checked by Date checked 14.07.16 ΡY Revision

10

Project number 15735

```
340
```

Drawing number

P01