
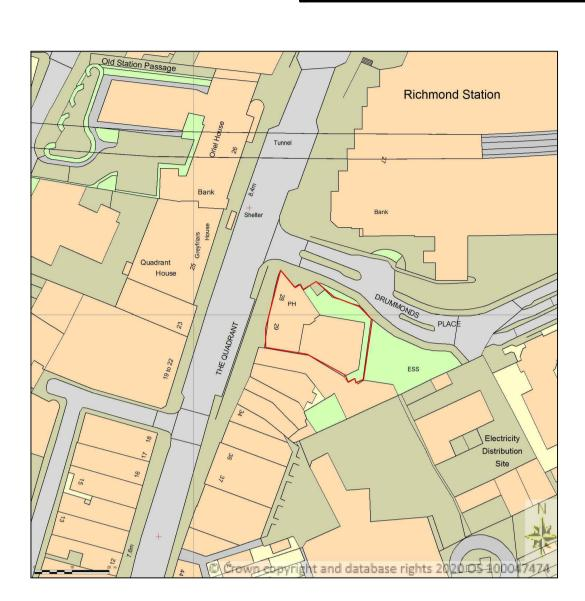
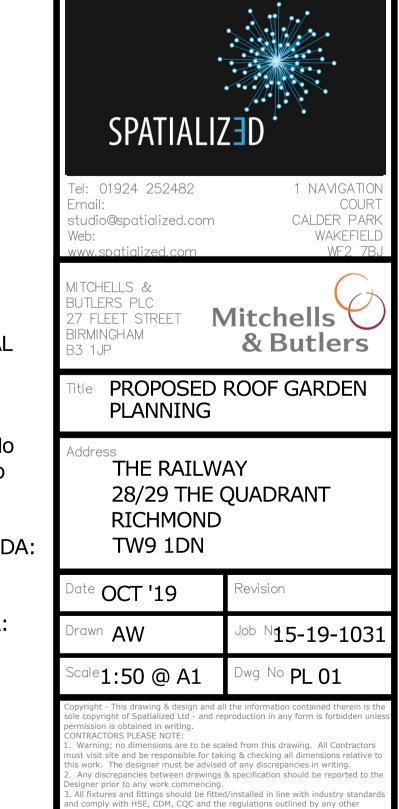


0m 1m 2m 3m 4m 5m 6m 7m 8m





BLOCK PLAN 1:1250



EXISTING GROUND FLOOR EDA: 249 SQ M / 2680 SQ FT

EXISTING GROUND FLOOR EXTERNAL

88 SQ M / 947 SQ FT

EXISTING INTERNAL COVERS: 125 No EXISTING EXTERNAL COVERS: 18 No TOTAL EXISTING: 146 No

PROPOSED GROUND FLOOR INTERNAL EDA: 241 SQ M / 2594 SQ FT

PROPOSED FIRST FLOOR EXTERNAL EDA: 118 SQ M / 1270 SQ FT

PROPOSED INTERNAL COVERS: 138 No PROPOSED EXTERNAL COVERS: 139 No TOTAL PROPOSED: 277 No