

RECEPTION AREA COMMUNITY MAIN LOUNGE ENTRANCE

PARADE OF SHOPS ALONG ASHBURNHAM ROAD

SCALE 1:100

1 PROPOSED WEST ELEVATION

2 PROPOSED WEST ELEVATION

VILLAGE GREEN



ENTRANCE FROM

GREY COURT

SCHOOL

DISCLAIMER:

1. This drawing is copyright and remains the property of Weston Rengifo Architects Practice

2. This drawing is protected by copyright and is for use on this specific project site only.

3. Do not scale from this drawing.

4. This drawing is to be read in conjunction with all related frawing.

4. This drawing is to be read in conjunction with all related drawings.
5. The originator should be notified immediately of any discrepancy.
6. All dimensions and Setting-out must be confirmed o site, prior to start fabrication and installation.
7. This drawing is to be read in conjunction with M&E, Fire, Structural, Landscape information, drawings and specifications.
8. Fire rating as per fire strategy.
9. Refer to landscape drawings for further information on landscape strategy.
10. All existing drawings show indicative heights and measurements.
11. Drawings based on topographical information from SURVEY SOLUTIONS no. 35318BWUG-01

Legend

1 White architectural masonry

2 Additional 400mm aluminium railing

3 Timber panels

4 Soldier course architectural masonry

5 Aluminium roof coping

25mm recessed soldier course architectura masonry

7 Timber clad garage door

8 Brick arch

9 Stretcher bond brick wall

25mm protruding soldier course horizontal banding

11 Timber panels set back at ground floor

25mm recessed soldier course brick wall at main entrance

New signage to be chosen by Ham community



rev	description	date	dr by	
P01	Planning Issue	07/03/22	JP	
				Ī
				_
				_
ORIG	INAL BY JP			



HILL RESIDENTIAL

HAM CLOSE COMMUNITY CENTRE

PROPOSED WEST ELEVATION

WRAP-GA-A-0176 Scale
As indicated PLANNING ISSUE 20019

WRAP GA A 0176 P01



PARADE OF SHOPS ALONG HAM STREET

1 PROPOSED NORTH ELEVATION

2 PROPOSED NORTH ELEVATION

NEIGHBOURING GARAGES

ENTRANCE FROM **GREY COURT**

SCHOOL

FIRE ESCAPE

COMMUNITY LOUNGE

VILLAGE GREEN

SCALE 1:100





SCALE 1:300

PLANNING ISSUE

HAM CLOSE COMMUNITY CENTRE

PROPOSED NORTH ELEVATION WRAP-GA-A-0177 As indicated

WRAP GA A 0177

DISCLAIMER:

1. This drawing is copyright and remains the property of Weston Rengifo Architects Practice

2. This drawing is protected by copyright and is for use on this specific project site only.

3. Do not scale from this drawing.

4. This drawing is to be read in conjunction with all related frawing.

Legend

1 White architectural masonry

2 Additional 400mm aluminium railing

3 Timber panels

4 Soldier course architectural masonry

5 Aluminium roof coping

6 25mm recessed soldier course architectural masonry

7 Timber clad garage door

8 Brick arch

9 Stretcher bond brick wall

25mm protruding soldier course horizontal banding

11 Timber panels set back at ground floor

25mm recessed soldier course brick wall at main entrance

New signage to be chosen by Ham community



description	date	dr by	ap
			_
Planning Issue	07/03/22	JP	S
			\perp
			_
			\perp
			┸
			\perp
			\perp
			П
			Т
	Planning Issue		



HILL RESIDENTIAL

20019



EXISTING GARAGES

ACTIVITY HALL

ENTRANCE FROM GREY COURT SCHOOL

VILLAGE GREEN

SCALE 1:100

WRAP

IGINAL BY

HILL RESIDENTIAL

HAM CLOSE COMMUNITY CENTRE

EAST ELEVATION HAM STREET

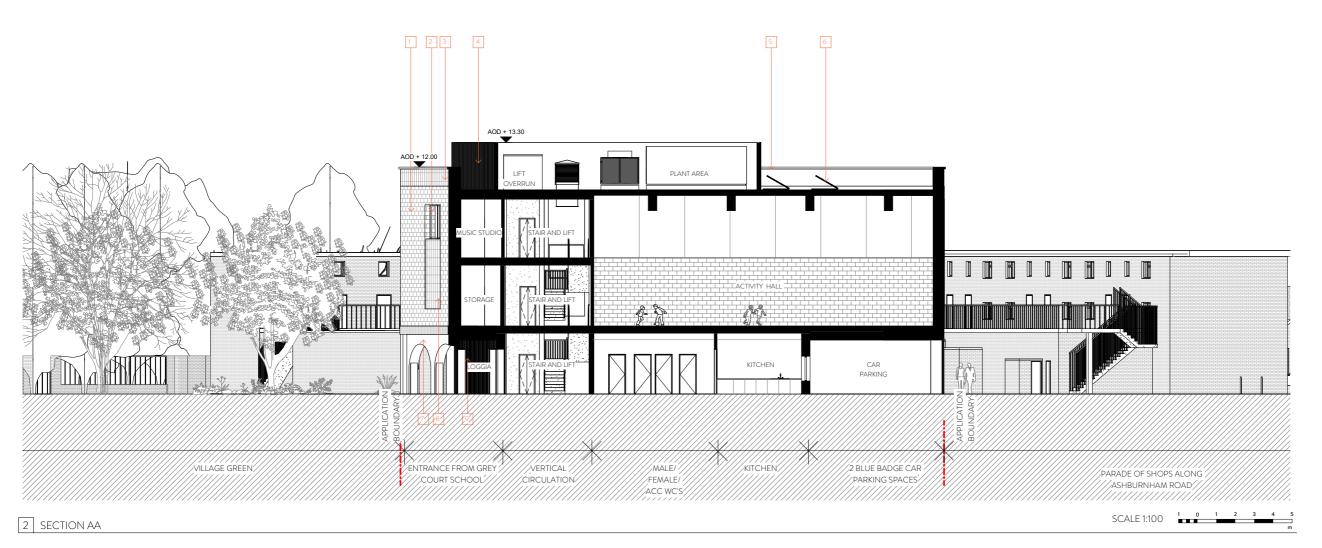
WRAP-GA-A-0178 Scale
As indicated PLANNING ISSUE 20019

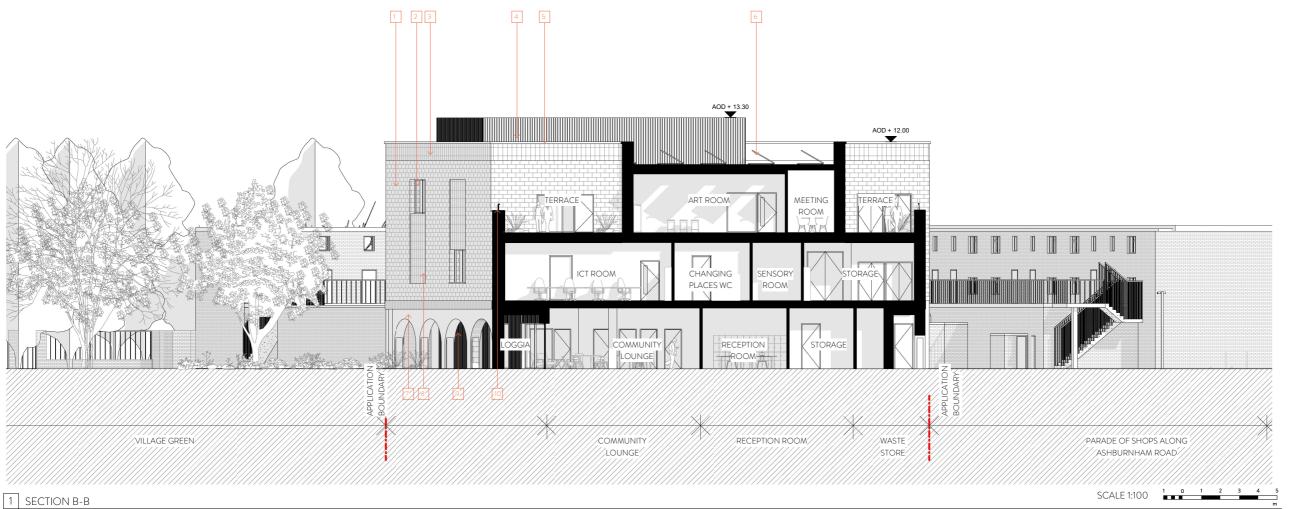
WRAP GA A 0178 P01

1 EAST ELEVATION HAM STREET

m n

2 EAST ELEVATION HAM STREET





- DISCLAIMER:

 1. This drawing is copyright and remains the property of Weston Rengifo Architects Practice

 2. This drawing is protected by copyright and is for use or this specific project site only.

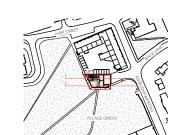
 3. Do not scale from this drawing.

 4. This drawing is to be read in conjunction with all colland faithing.

- 1 White architectural masonry
 - Aluminum/ timber composite
 - windows Soldier course architectural
- masonry
- Timber panels
- Aluminium coping
- 6 Photovoltaic solar panels
- Brick arched loggia
- 25mm recessed soldier course architectural masonry
- 7 Timber panels set back at ground floor floor
- Additional 400mm aluminium railing

KEY PLAN





rev	description	date	dr by	1
P01		07/03/22		_
PUI	Planning Issue	0//03/22	JP	+
		_		+
				+
				1
				1
				1
				I
				1
				_
	INAL BY JP			



HILL RESIDENTIAL

HAM CLOSE COMMUNITY CENTRE

PROPOSED SECTION A-A & SECTION B-B

WRAP-GA-A-0185 As indicated PLANNING ISSUE 20019

WRAP GA A 0185