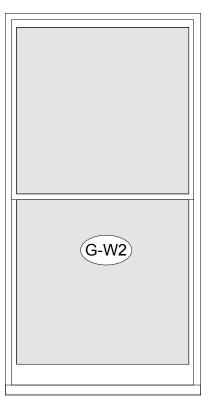
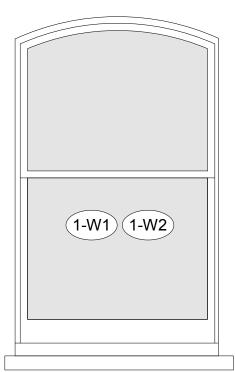


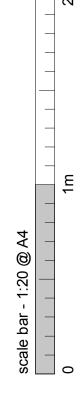
Replacement Timber Vertical Sliding Sash Window to Match Existing



Replacement Timber Vertical Sliding Sash Window to Match Existing

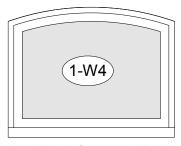


Replacement Timber Vertical Sliding Sash Window to Match Existing

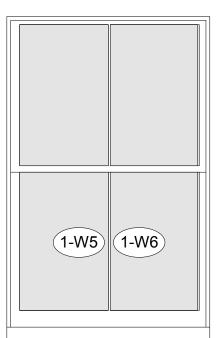


1-W3

New Timber Vertical Sliding Sash Window to Match Existing

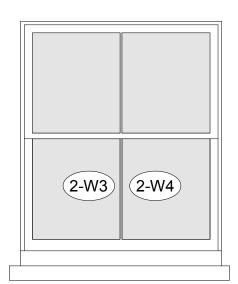


New Timber Casement Window



2-W1 2-W2

Replacement Timber Vertical Sliding Sash Window to Match Existing



Replacement Timber Vertical Sliding Sash Window to Match Existing

Replacement Timber Vertical Sliding
Sash Window to Match Existing

BROD WIGHT

Architecture

8a Baynes Mews --- London --- NW3 5BH

26 Mount Ararat Road London TW10 6PG

www.brodwight.co.uk office@brodwight.co.uk
Tel 020 7722 0810 This drawing is copyright

Drawing Title:

Windows 1 - Elevations

Planning Issue

Drawing Ref:

1140-AP12

Date Scale
March 2024 1:20@A4