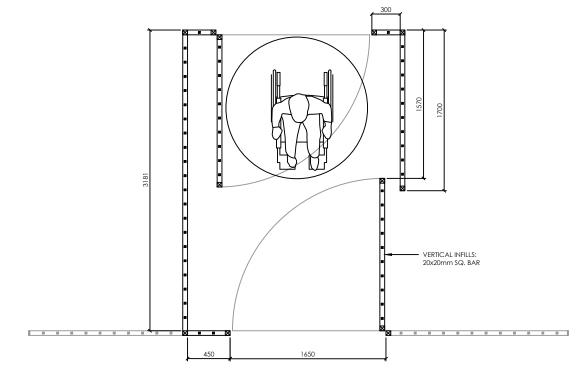
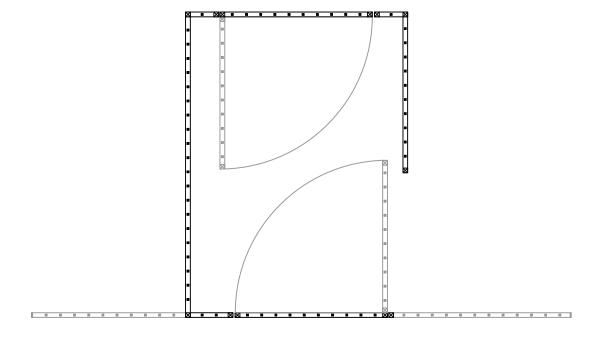


FRONT ELEVATION AS PROPOSED







Doors Position: Close

FLOOR PLAN AS PROPOSED

Design according to The Royal Parks Movement Strategy and recommendations from the Access Audit for Richmond Park by Proudlock Associates (Aug 2023)

1:50 0 0.5 1 2.5

- GENERAL NOTES:


 1. DO NOT SCALE FROM THIS DRAWING, DIMENSIONS GOVERN.

 2. ALL DIMENSIONS ARE IN METRES UNLESS NOTED OTHERWISE.

 3. ALL DIMENSIONS SHALL BE VERIFIED ON SITE BEFORE PROCEEDING WITH THE WORK.

 4. THE ROYAL PARKS SHALL BE NOTIFIED IN WRITING OF ANY DISCREPA MODES.

- 4. THE ROYAL PARKS SHALL BE NOTIFIED IN WRITING OF ANY DISCREPANCIES.
 5. ALL DIMENSIONS ARE NOMINAL DIMENSIONS.
 6. THE ROYAL PARKS ACCEPT NO LIABILITY FOR ANY EXPENSE LOSS OR DAMAGE OF WHATEVER NATURE AND HOWEVER ARISING FROM ANY VARIATION MADE TO THIS DRAWING OR IN THE EXECUTION OF THE WORK TO WHICH HAS NOT BEEN REFERRED TO THEM AND PRIOR APPROVAL OBTAINED.





PROJECT

RCH14 Roehampton Cafe

DRAWING TITLE

Alton Estate Proposed Gate

STATUS

FOR PLANNING

DRAWN	DATE	SCALE @ A3	CHK.
МС	15/08/24	1:50	ММ
JOB NO.	DRAWING NO. RCH14-L-DR-SC-500-002		REV.
RCH14			01