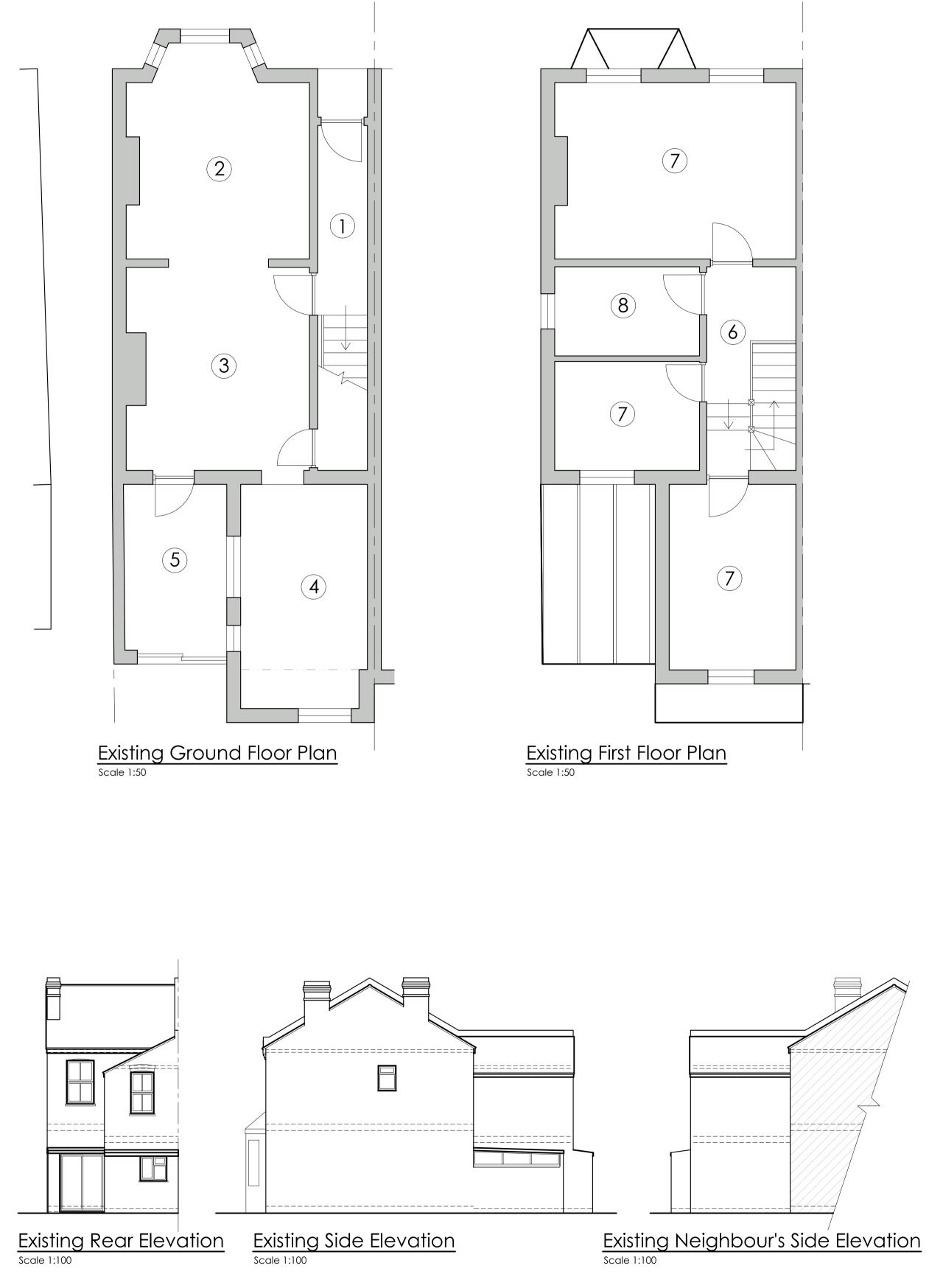
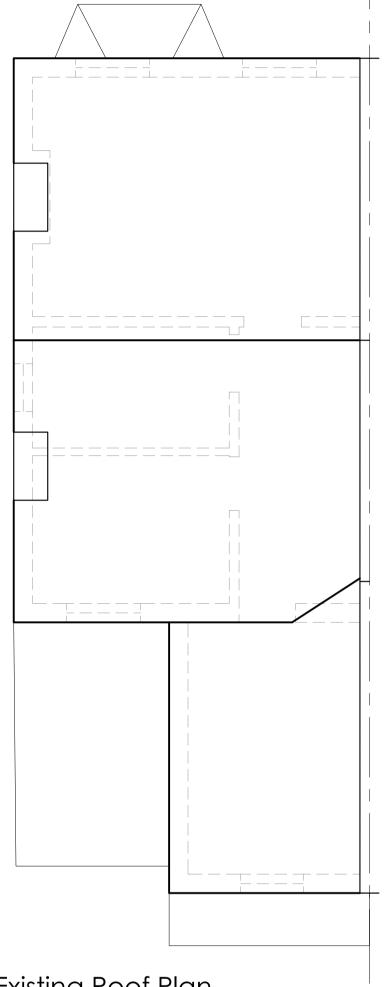
Existing





Existing Roof Plan





Existing Block Plan

1. hall

lounge

kitchen

garden

landing

bedroom

bathroom

62 5

L 38

dining

2.

3.

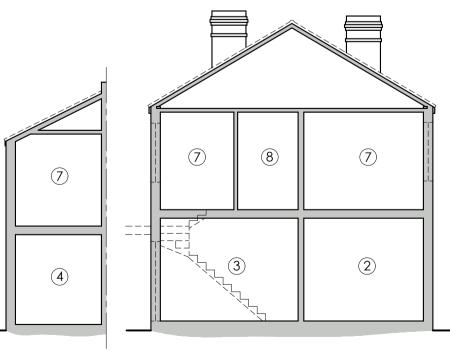
4.

5.

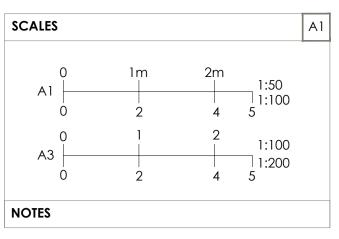
6.

7.

8.




Existing Sections



- this drawing is to be read in conjunction with all relevant architects & engineers drawings & specifications.
- 2. do not scale from this drawing except for planning purposes.
- 3. all dimensions to be checked and confirmed on site by the contractor. any discrepancies to be reported to PDDesign Consulting Ltd immediately.





Project: 50 Arlington Road London

TW11 8NJ

Project Description: **Proposed Extension Works & Internal Alterations**

Drawing Name: **Existing Plans & Elevations**



legend

existing structure structure under structure over

DBS Scale 1:50, 1:100@A1 1:100, 1:200@A3

Drawn By:

4.9.24 Drawing Status Planning Drawing No: **E01**

Revision P1