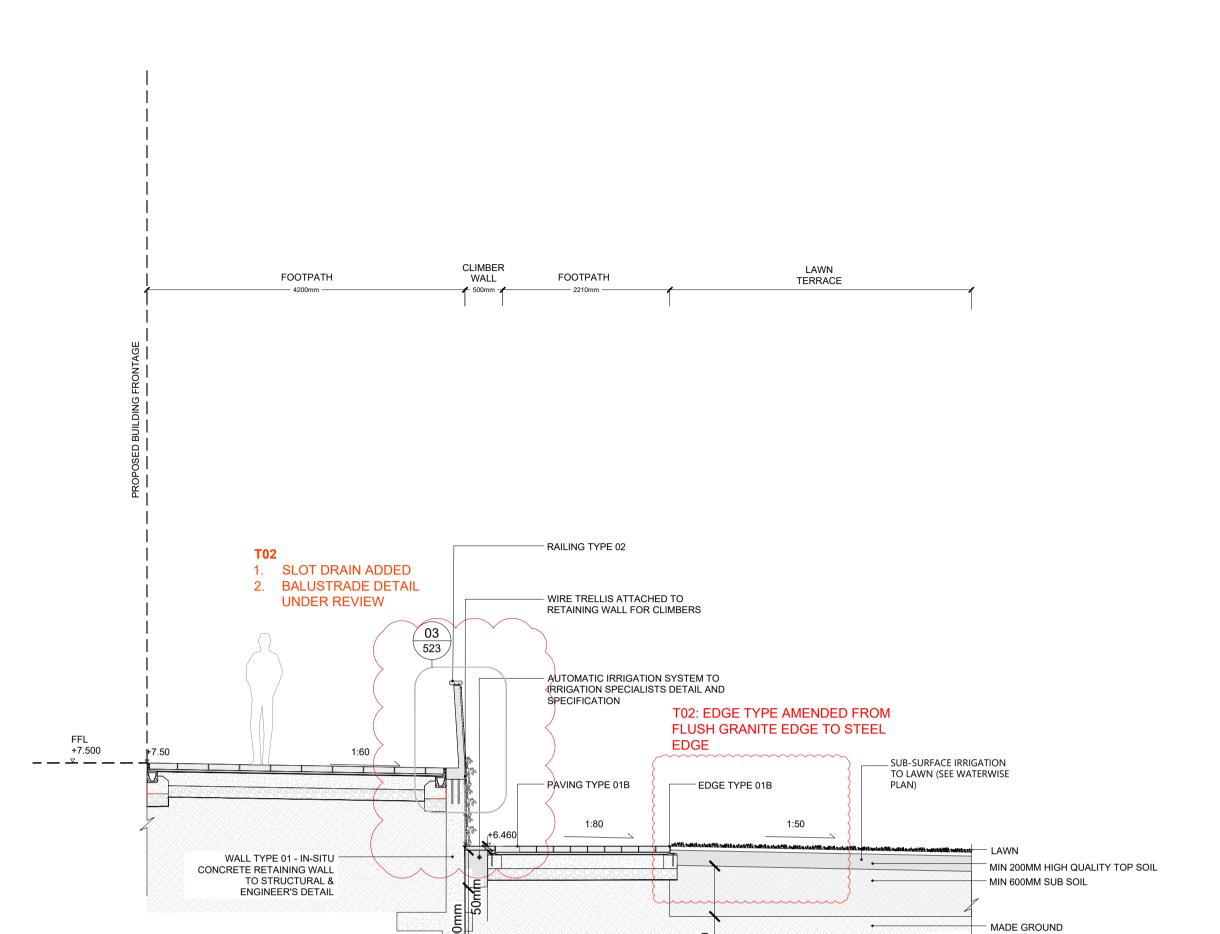
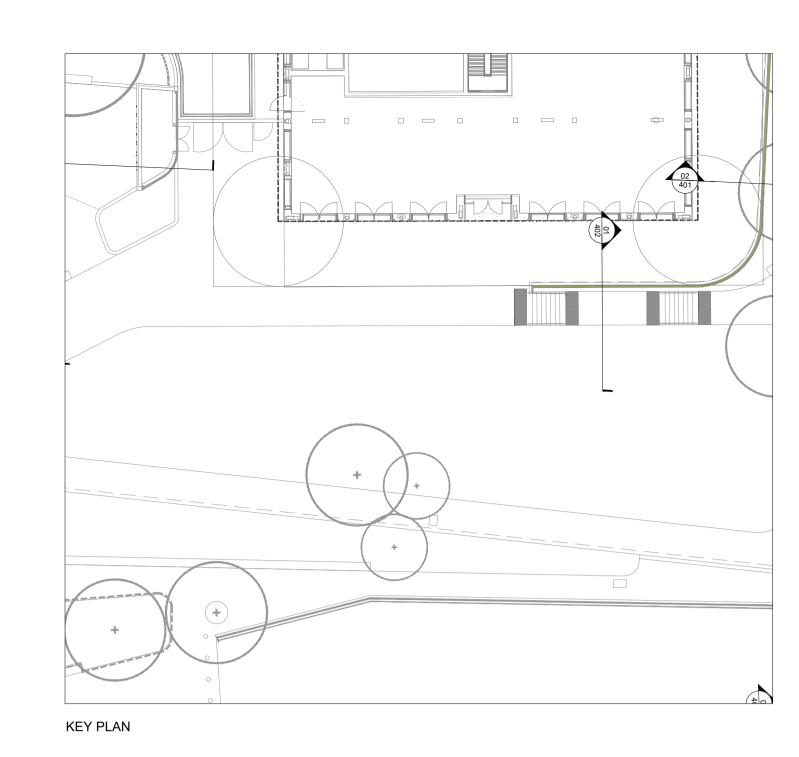
01 CLIMBER RETAINING WALL & LAWN TERRACE

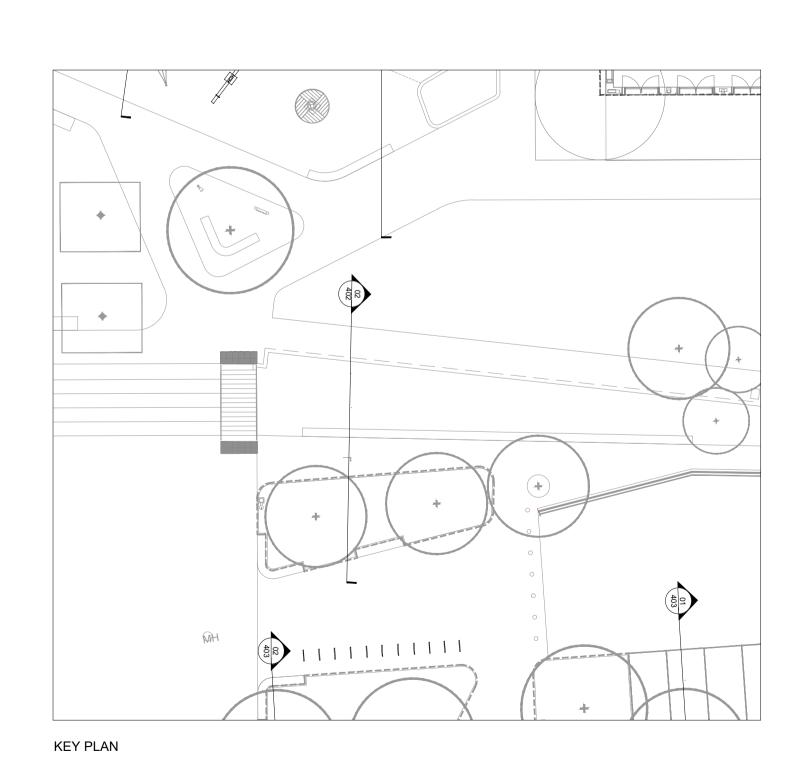
402 SECTION

402 SECTION

SCALE 1:50







READ THIS FIRST

Neto for Contractors

Note for Contractors

This drawing should be considered along with the risk information contained in the CDM Pre Construction Information. This information will include details of the SIGNIFICANT risks which LDA Design has identified which may arise from constructing their designs shown on this drawing. A Competent Contractor should be aware of the typical risks associated with doing this work.

NOTE: SURFACE FINISHES AND IMMEDIATE FIXINGS TO LDA'S DETAIL & SPECIFICATION. HAUNCHING AND BUILD-UPS TO ENGINEER'S

Note for Workers

DO NOT START YOUR WORK unless you know the Risks and Controls relating to the work on this drawing (including SAFE SEQUENCES OF WORK and EQUIPMENT).

Do not issue copies of parts of this drawing without the above Note for Workers (unless you are sure that the Workers can undertake the work safely).

TOO Draft Issue for Costing
A Planning Issue
REV. DESCRIPTION

AH 29/04/22

AH 04/03/22

AH 12/11/21

AH 27/07/21

APP. DATE

LDĀDESIGN

6975_TWICKENHAM RIVERSIDE

TO2 Stage 4 Issue
TO1 Draft Issue for Stage 4

SECTION THROUGH LAWN AND SLOPED PLANTING

ISSUED BY London T: 020 7467 1470

DATE 15 JUL 2021 DRAWN JM SCALE@A1 1:50 CHECKED TW STATUS Tender APPROVED AH

DWG. NO 6975_402

No dimensions are to be scaled from this drawing.
All dimensions are to be checked on site.
Area measurements for indicative purposes only.
© LDA Design Consulting Ltd. Quality Assured to BS EN ISO 9001: 2015
Sources Ordnance Survey

