
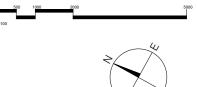
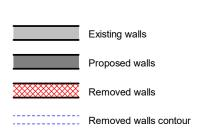


- This drawing to be read in conjunction with the design risk assessment prepared by Craft Architects Limited.
  This drawing to be read in conjunction with all relevant drawings and specifications produced by CA and other members of the design team.
  All dimensions are in millimetres unless otherwise stated
  Do not scale this drawing.
  Any discrepancies in dimensions are to be reported to the architect immediately.
  All information subject to detailed site survey, it is the duty of the contractor and his agent to check all dimensions on site.
  This drawing is the copyright ⊚ of Craft Architects, do not reproduce without permission.







А		ISSUED FOR PLANNING APPLICATION	MP
/	05.08.2024	ISSUED FOR INFORMATION	MP

REV DATE

DESCRIPTION

PLANNING APPLICATION

35 ELMSLEIGH ROAD TWICKENHAM TW2 5EF

Drawing Title

PROPOSED FIRTS FLOOR PLAN

drawing number

DRAWN BY

2408 PA GA 2011 A

1:100@ A3

date / drawn by / checked by 03.07.2023 MP / RH

Studio CC 415 The Biscuit Factory 100 Clements Road London SE16 4DG tel. 020 8037 9322 www.craftarchitects.co.uk

